

TSXV: GGO Investor Presentation September 1

September 2022

Disclaimer



Cautionary Note Regarding Forward-Looking Statements

This presentation (the "Presentation") contains "forward-looking information" and "forward-looking statements" (collectively, "forward-looking statements") within the meaning of the applicable Canadian securities legislation. All statements, other than statements of historical fact, are forward-looking statements and are based on expectations, estimates and projections as at the date of this Presentation. Any statement that involves discussions with respect to predictions, expectations, beliefs, plans, projections, objectives, assumptions, future events or performance (often but not always using phrases such as "expects", or "does not expect", "is expected", "anticipates" or "does not anticipate", "plans", "budget", "scheduled", "forecasts", "estimates", "believes" or "intends" or variations of such words and phrases or stating that certain actions, events or results "may" or "could", "would", "might" or "will" be taken to occur or be achieved) are not statements of historical fact and may be forward-looking statements. In this Presentation, forward-looking statements relate, among other things: the preliminary economic assessment for the West Cache project (the "PEA"); the numerous assumptions underlying the PEA, including the mine plan and economic model; the after-tax internal rate of return and net present value modeling of the West Cache project; the capex, life of-mine and production modeling of the West Cache project; the potential for brownfield value creation; grade estimates; the speculative geology of inferred mineral resources; gold prices; project scope, including mining methodology and infrastructure; processing methodology; the ability, if any, to achieve the project economics described in this Presentation; the mining and processing strategy; the projected infrastructure; the ability, if any, to construct the required infrastructure; the ability, if any, to obtain the required economic and restoration approvals and permits; the future drill program on the West Cache project and the significance of new drill results; potential mineralization; the ability to realize upon any mineralization in a manner that is economic; the ability to complete any proposed exploration activities and the results of such activities, including the continuity or extension of any mineralization; and any other information herein that is not a historical fact may be "forward-looking information". This "forward-looking information". involves known and unknown risks, uncertainties and other factors which may cause the actual results, performance or achievements of Galleon Gold to be materially different from any future results, performance or achievements expressed or implied by such "forward-looking information". Such factors include, among others, risks relating to the ability of exploration activities (including drill results) to accurately predict mineralization; fluctuations in spot and forward prices of gold, fluctuations in currency markets (such as the Canadian dollar to United States dollar exchange rate); change in international, national and local government, legislation, taxation, controls, regulations and political or economic developments; relationships with and claims by local communities and indigenous populations; availability of increasing costs associated with mining inputs and labour; the speculative nature of mineral exploration and development (including the risks of obtaining necessary licenses, permits and approvals from government authorities); access to capital; errors in management's geological modelling; the ability of Galleon Gold to complete further exploration activities, including drilling; property interests in the West Cache project; the ability of Galleon Gold to obtain required approvals and complete transactions on terms announced; the results of exploration activities; risks relating to mining activities; the global economic climate; metal prices; exchange rates; dilution; environmental risks; and community and non-governmental actions. Although the "forward-looking information" contained in this Presentation is based upon what management believes, or believed at the time, to be reasonable assumptions, Galleon Gold cannot assure shareholders and prospective purchasers of securities of Galleon Gold that actual results will be consistent with such "forward-looking information", as there may be other factors that cause results not to be as anticipated, estimated or intended, and neither Galleon Gold nor any other person assumes responsibility for the accuracy and completeness of any such "forward-looking information". Galleon Gold does not undertake, and assumes no obligation, to update or revise any such "forward-looking information" contained herein to reflect new events or circumstances, except as may be required by law. Risks and uncertainties about Galleon Gold's business are more fully discussed in the disclosure materials filed with the securities regulatory authorities in Canada, which are available on SEDAR (www.sedar.com) under Galleon Gold's issuer profile. Readers are urged to read these materials and should not place undue reliance on any forward-looking statement and information contained in this Presentation. The PEA is based on the mineral resource estimate described in this Presentation, which has been prepared in accordance with National Instrument 43-101 - Standards of Disclosure for Mineral Projects ("NI 43-101") and will be available on SEDAR (www.sedar.com) under Galleon Gold's issuer profile within 45 days. Please refer to the full text of the PEA for details regarding the key assumptions, parameters and methods associated with the foregoing. The PEA is preliminary in nature and has made numerous assumptions about the West Cache project referenced herein, including in relation to the mine plan and economic models of the project. In addition, the PEA includes inferred mineral resources, which are considered to be too speculative geologically to have economic considerations applied to them that would enable them to be categorized as mineral reserves. There is no guarantee that any inferred mineral resource can be converted to an indicated mineral resource or measured mineral resource, and as such, there is no guarantee the project economics described herein will be achieved.

This Presentation contains information regarding mineral resources estimated at the West Cache project. Mineral resources are not mineral reserves and do not have demonstrated economic viability. The estimate of mineral resources may be materially affected by environmental, permitting, legal, title, socio-political, marketing or other relevant issues. In particular, the quantity and grade of reported inferred mineral resources in the estimates referenced in this Presentation are uncertain in nature and there is insufficient exploration to define these inferred mineral resources as an indicated or measured mineral resource in all cases. It is uncertain in all cases whether further exploration will result in upgrading the inferred mineral resources to an indicated or measured mineral resource category. The scientific and technical information contained in this Presentation has been reviewed, prepared and approved by Leah Page, West Cache Gold Project Manager P. Geo. (APGNS #217) a "Qualified Person" as defined in National Instrument 43-101 - Standards of Disclosure for Mineral Projects.

Why Invest - Why Now



WEST CACHE GOLD PROJECT DESTINED FOR DEVELOPMENT



Timmins Mining Camp – near major producers



Strong project economics that support advancing project to permitting / bulk sample stage



Management team with track record of building mines in the region



Large land position with huge blue sky exploration potential for additional ounces of gold

Capital Markets Profile



Capital Structure

Shares outstanding	54.4M
Options outstanding	3.5 ¹
Warrants outstanding	13.8M ²
FD shares outstanding	71.7M
Market capitalization (basic @ Sept. 1, 2022)	C\$14.1M

- 1. 3.5M options outstanding with exercise prices ranging from C\$0.50 to C\$1.20
- 2. 13.8M warrants outstanding with exercise prices ranging from C\$0.50 to C\$1.80

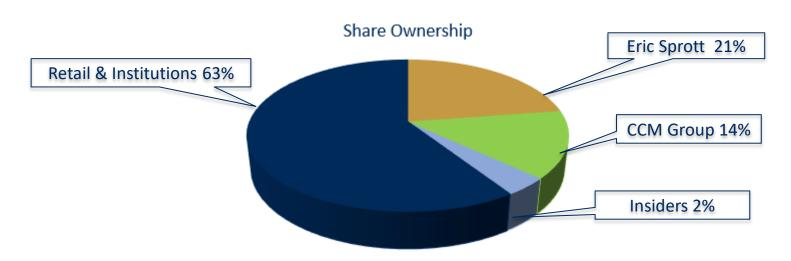
Current Share Price

Sept. 1, 2022: \$0.26

52 Week Share Price

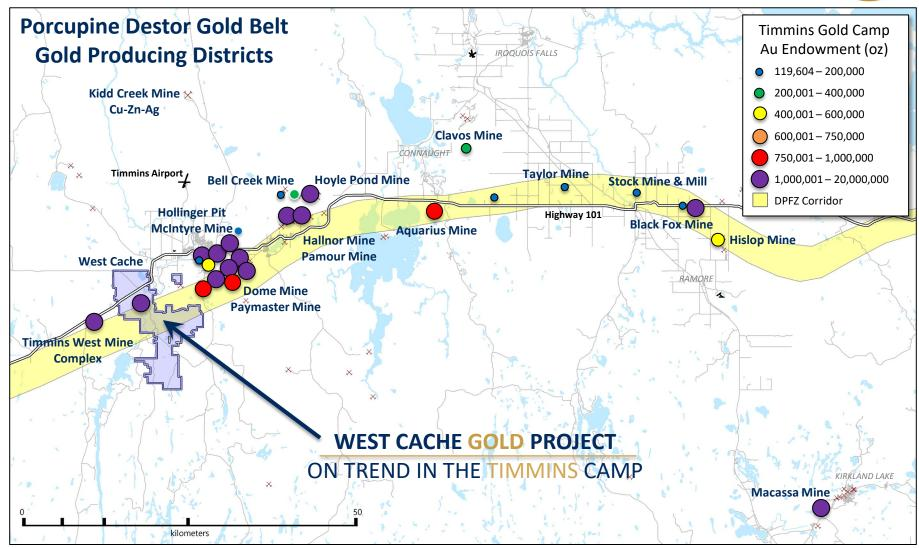
High: \$0.90

Low: \$0.225

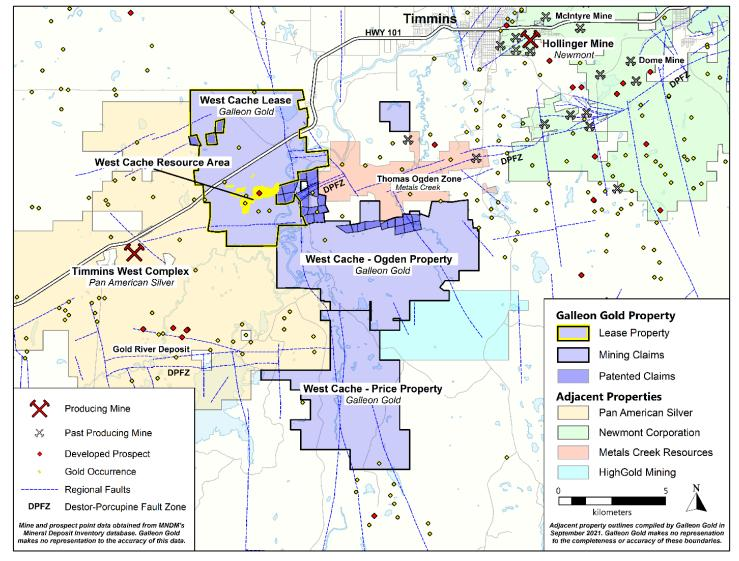


Located in the Porcupine Destor Gold Belt





Land Lease Status Approved – requirement for permitting



2022 Mineral Resource Estimate – Underground Model



Underground Mineral Resource @ 1.6 g/t Au Cut-Off			
Classification	Tonnes k	Au g/t	Au koz
Indicated	4,051	3.63	472
Inferred	11,788	2.87	1,088

- 1. Mineral Resources that are not Mineral Reserves do not have demonstrated economic viability.
- The estimate of Mineral Resources may be materially affected by environmental, permitting, legal, title, taxation, socio-political, marketing, or other relevant issues.
- 3. The Inferred Mineral Resource in this estimate has a lower level of confidence than that applied to an Indicated Mineral Resource and must not be converted to a Mineral Reserve. It is reasonably expected that the majority of the Inferred Mineral Resource could potentially be upgraded to an Indicated Mineral Resource with continued exploration.
- 4. The Mineral Resources were estimated in accordance with the Canadian Institute of Mining, Metallurgy and Petroleum (CIM), CIM Standards on Mineral Resources and Reserves, Definitions (2014) and Best Practices Guidelines (2019) prepared by the CIM Standing Committee on Reserve Definitions and adopted by the CIM Council.
- 5. The Au cut-off parameters used were US\$1,650/oz Au, 0.76 FX with a process recovery of 95% Au, mining cost of C\$85/tonne, C\$16/tonne process cost and C\$4/tonne G&A. Mineral Resources selected exhibited continuity and reasonable potential for extraction by the long hole underground mining method.

2022 Mineral Resource Estimate – Sensitivities



Classification	Cut-off	Tonnes	Au	Au
Classification	Au g/t	k	g/t	k oz
	5.0	753	7.79	189
	3.0	1,750	5.54	311
	2.5	2,287	4.88	359
Indicated	2.0	3,142	4.16	420
mulcateu	1.6	4,051	3.63	472
	1.25	5,288	3.11	528
	1.0	6,564	2.72	574
	0.5	10,591	1.96	668
Inferred	5.0	759	6.96	170
	3.0	3,492	4.49	504
	2.5	5,629	3.81	690
	2.0	8,707	3.25	911
	1.6	11,788	2.87	1,088
	1.25	15,649	2.51	1,265
	1.0	19,681	2.23	1,410
	0.5	30,286	1.71	1,661

2022 PEA Economics – Toll Processing



Preliminary Economic Assessment Metrics		Pre-Tax	After Tax
Net Present Value NPV _{5%}	C\$ million	\$378.3	\$240.1
Internal Rate of Return (IRR)	%	33.7 %	26.7 %
Payback Period	years	3.0	3.3
Life of Mine (LOM) ¹	Years	11	
Initial Capital Costs	C\$ million	\$150	
Sustaining Capital Costs (LOM)	C\$ million	\$199	
Gold Price Assumption	US\$ per ounce	\$1,700	
Exchange Rate	US\$/C\$	0.76	

1. Excludes 2 year ramp-up

PEA Technical Data and Financial Results



West Cache Project Economics – Toll Processing			
Average cash cost (LOM)	US\$ per ounce	\$814	
Average AISC (LOM)	US\$ per ounce	\$987	
Initial Capital Costs	C\$ million	\$150	
Sustaining Capital Costs (LOM)	C\$ million	\$199	
Average annual Au production	ounces	85,470	
Average annual mining rate	tpd (tonnes per day)	2,400	
Average grade LOM	g/t	3.09	
Au recovery rate	%	95	
Total mill Au recovered	ounces	893,200	

1. Gold price assumption: US\$1,700 / oz

2. Exchange rate assumption \$US/\$C: 0.76

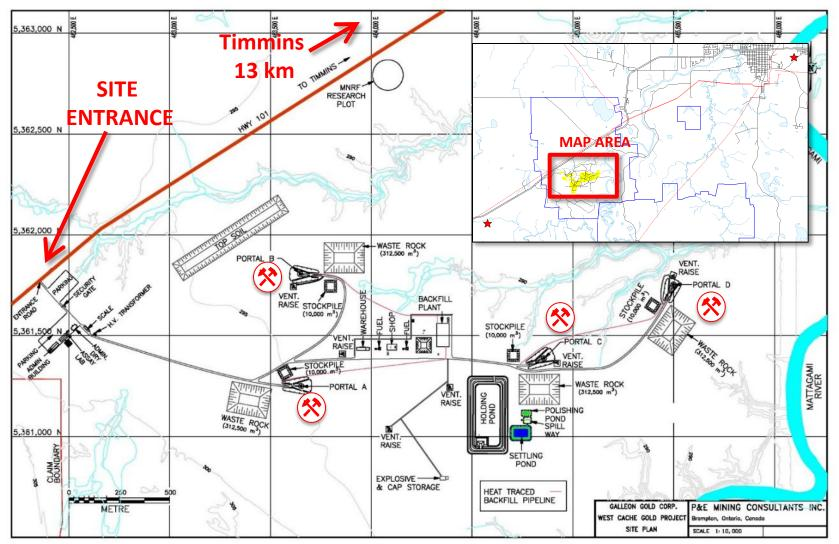
Sensitivity to Gold Price



Sensitivity to Gold Price (pre-tax)

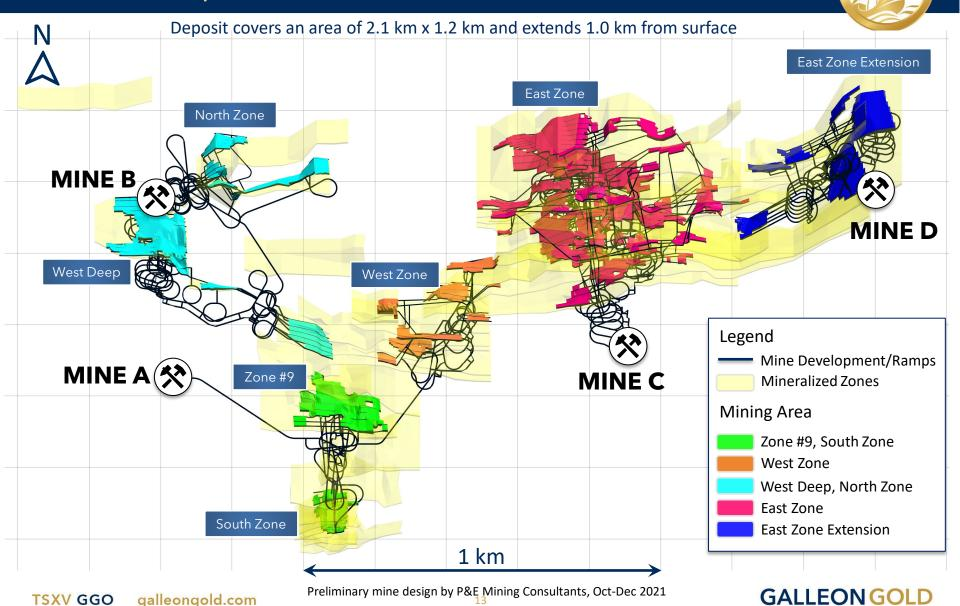
Price per ounce of gold	NPV5% (million)	IRR %	
US\$1,500	C\$224.5	23.3 %	
US\$1,600	C\$301.4	28.6 %	
US\$1,700	C\$378.3	33.7 %	
US\$1,800	C\$455.5	38.7 %	
US\$1,900	C\$532.6	43.6 %	
US\$2,000	C\$609.8	48.4 %	
Sensitivity to Gold Price (after tax)			
Price per ounce of gold	NPV5% (million)	IRR %	
US\$1,500	C\$128.6	17.2 %	
US\$1,600	C\$184.3	22.0 %	
US\$1,700	C\$240.1	26.7 %	
US\$1,800	C\$291.8	30.8 %	
US\$1,900	C\$343.6	34.8 %	
US\$2,000	C\$395.3	38.7 %	

Project Site Plan Development (2022 PEA)



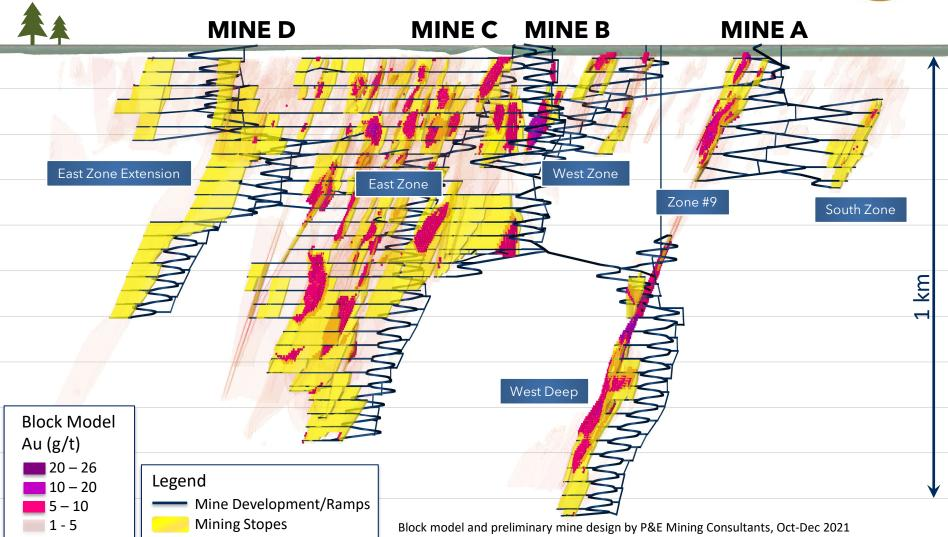
Mine Plan divided into four mining area (Mines A-D) each with its own portal and ramp to access the deposit

West Cache Gold Project Mine Development Plan – Plan View



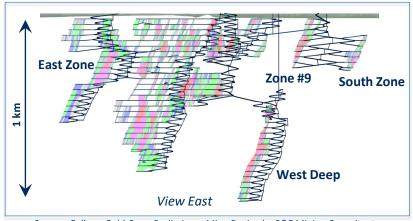
Mine Development Plan – 3D View Looking East





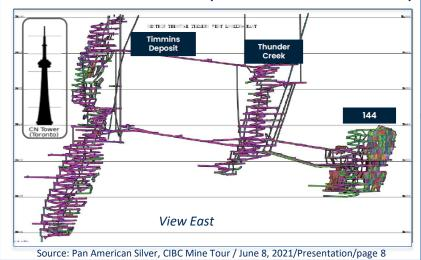
In Good Company in the Camp

West Cache Deposit (Galleon Gold)



Source: Galleon Gold Corp, Preliminary Mine Design by P&E Mining Consultants

Timmins West Mine (Pan American Silver)



3D View East **Timmins Camp** Producing Mine Past Producing Mine **Developed Prospect** Source: Map by Galleon Gold Corp, Mineral Deposit Index classification from MNDM

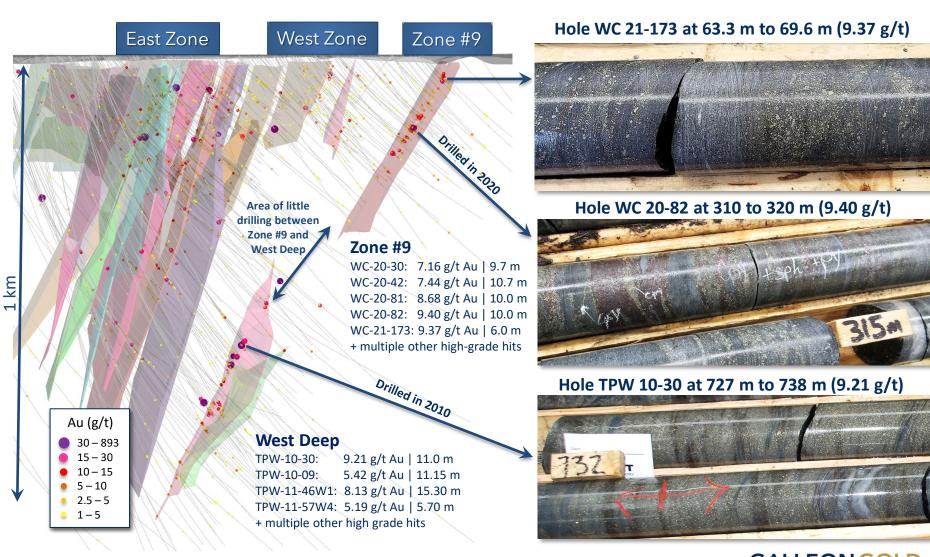
Pan American Silver's Timmins West Mine is located 7 km southwest of the West Cache Deposit.

Timmins West Mine is divided into 3 producing/past producing ore bodies: 1) Timmins Deposit, 2) Thunder Creek Deposit, and 3) 144 Gap Deposit. Since June 2009, Timmins West has produced 1.1M ounces – 8.9Mt of ore at a grade of 3.8 g/t.

Zone #9 and West Deep Mineralization

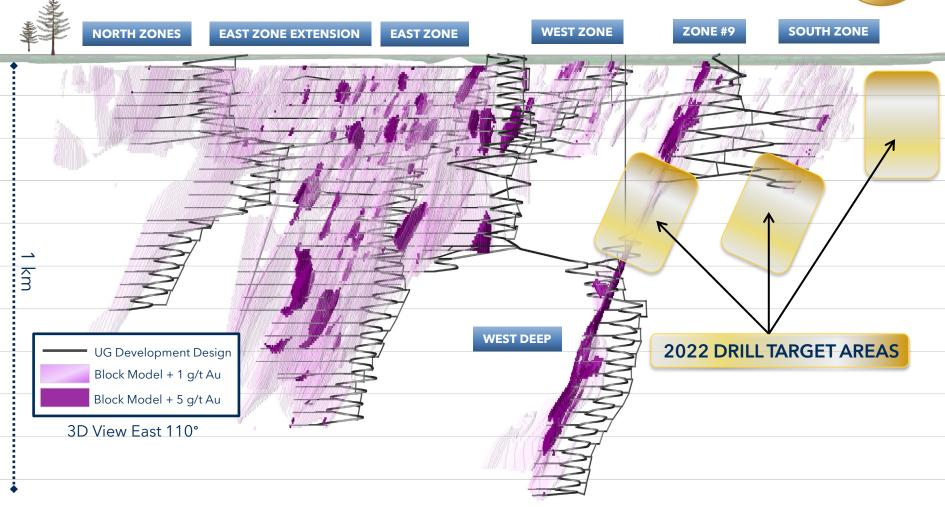


3D View East

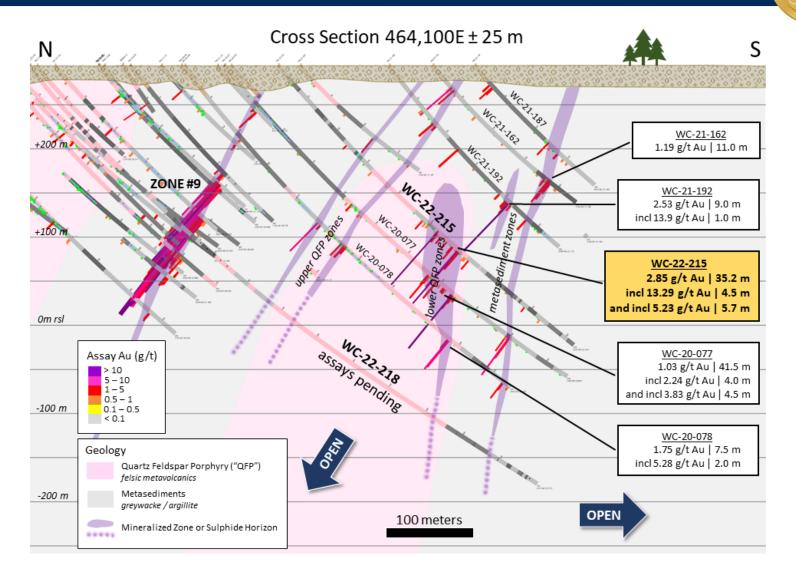


West Cache Gold Project 2022 Plans – Initial 5,000 m Drill Program





WC-22-215



West Cache Gold Project WC-22-215 Drill Hole – Core Photos (assays pending)



WC-22-215

SOUTH ZONE: Semi-massive to massive "buckshot" pyrite with sphalerite and chalcopyrite in altered quartz feldspar porphyry in sulphide zone from 261.5 m - 262 m.





10-cm

WC-22-215

SOUTH ZONE: Massive pyrite-chalcopyrite bands with deformed "buckshot" pyrite stringers and disseminated pyrite in altered quartz feldspar porphyry at 293.1 m (sulphide zone 293 m - 293.7 m.



SOUTH ZONE: Disseminated and "buckshot" pyrite (>15%) with sphalerite (5-10%) in argillite-rich metasediments at 309 m (sulphide zone 309 m - 309.4 m).



10-cm

- 2022 Plans Permitting for Bulk Sample
 - Closure Plan Development (for submission Q1 2023)
 - Project Definition
 - Consultations
 - Industrial Sewage Works Environmental Compliance Approval
 - Air and Noise Environmental Compliance Approval
 - Permits to take water (underground and surface)
 - Hydro grid assessment
 - Baseline studies (ongoing since 2020)
 - Terrestrial Baseline Studies and Impact Assessment
 - Aquatic Baseline Studies and Impact Assessment
 - Hydrogeology Assessment
 - Surface Water and ground water monitoring programs
 - Geo-technical and condemnation drilling around portal and ramp for bulk sample

Mining Information – Proposed Zone #9 Bulk Sample

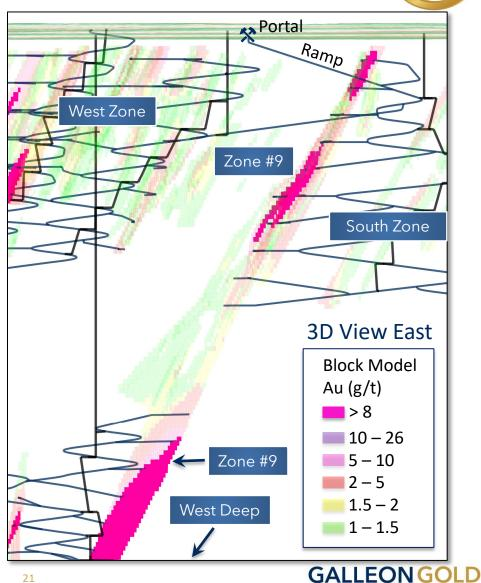


Development:

- Portal and ramp optimization design ongoing
- Ramp development 1,435 m
- Re-mucks/Cut-outs 158 m
- Level Access 150 m
- Ore Development 600 m

Mining Method:

- Longhole Retreat Stoping
- Stope Design:
 - 30m between levels
 - 15 25m strike length
 - 5 9m wide
 - $60 65^{\circ} \, dip$
- Mining horizons:
 - 115 140mL
 - 140 165mL
 - 165 190mL

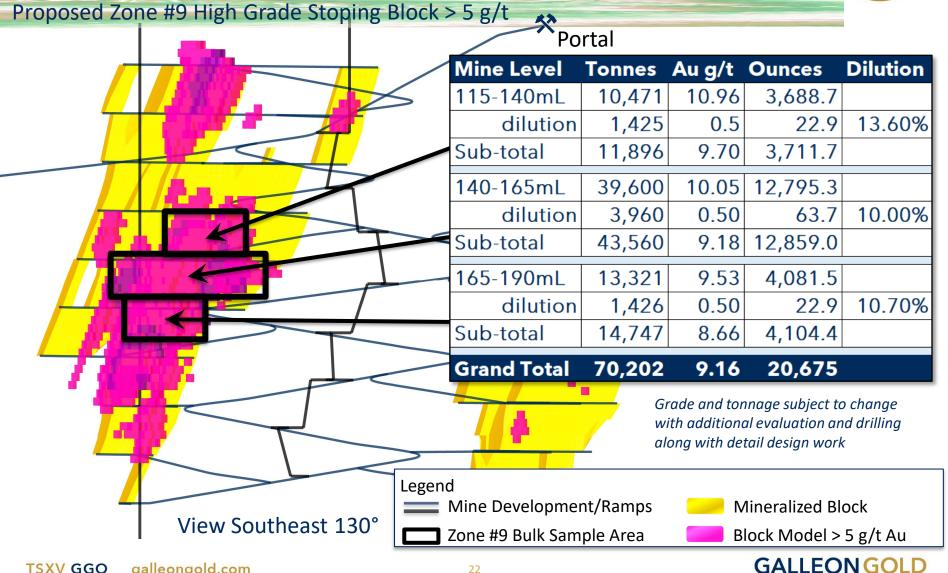


galleongold.com

TSXV GGO

2023 Plans – Commence Bulk Sample (pending permits)





22

Key Milestones to Reach Bulk Sample




Exploration Programs

- Expand resource
- Explore new targets
- < 10% of project has been drill tested

Permitting Activities

- Baseline and environmental studies
- First Nations consultations
- Underground design



PEA

Updated mineral resource

Bulk Sample

- Underground ramp construction
- Mine Closure Plan accepted
- Sample delivered to custom mill

Prefeasibility studies

Ongoing activities

Management

tors

Experienced Management and Board Credited with building mines throughout North America



Credited with building mines throughout North America

R. David Russell CEO & Chairman Decades of executive management and operational experience in the mining industry. Founded Apollo Gold Corporation and developed the Black Fox Project among other large mine operations. Previous positions include VP and COO of Getchell Gold Company/Placer Dome Gold; General Manager, US Operations at LAC Minerals Ltd. (now owned by Barrick); Manager, Underground Mining at Independence Mining Company; Project Manager at Hecla Mining Company; and Manager, Lincoln Project at FMC/Meridian Gold

Tim Smith COO Metallurgical Engineer with extensive experience in mine start-up and mill expansion

Ryan Lougheed General Manager West Cache Mine permitting and construction specialist

Nate Tewalt Chief Geologist Global experience discovering and advancing several significant discoveries

Sonia Agustina CFO CPA, CA with 18 years of audit and public market experience

Lisa Buchan Corporate Secretary Broad knowledge of junior mining companies and their public markets

Leah Page Senior Project Geologist Exploration Geologist with extensive technical capabilities

Directors

Mario Colantonio Capital and infrastructure specialist for mine/mill projects including feasibility studies
Michael Hobart Partner at Fogler, Rubinoff LLP with over 25 years of experience in mining industry
Thomas Kofman Founder and former chairman of M Partners Inc., depth of Investment Banking experience
Gerhard Merkel Experience in executive management of overseas trading companies
Dick Nanna Over 40 years experience as an exploration geologist in Canada, US and overseas
James T. O'Neil Jr. Senior executive with 45 years of experience in the metal mining and processing industry

Reasons to Invest



WEST CACHE GOLD PROJECT DESTINED FOR DEVELOPMENT

- Premier mining jurisdiction Timmins Mining Camp
- PEA supports advancing project to test mining
- 2022 drill program underway immense exploration potential
- Permitting and baseline studies for bulk sample well underway
- Proven and experienced management with history of developing mines in the region



David Russell, CEO & President

info@galleongold.com. 416-644-0066